STEP BY STEP INSTRUCTIONS FOR APPLYING FRESH OCI

Digital India 2020	-	Overseas Citizen Of India				
About OCI	OCI-Registration	OCI-Enquiry	Benefits	Useful-Links	Contact Us	
		A foreign national, - (1) who v (ii) who was eligible to become that became part of India a grandchild of such a citizen; or minor child and whose both eligible for registration as Oc of foreign origin of an Overs subsisted for a continuous pe application is also eligible for parents or grandparents or or other country as the Central eligible for registration as an Foreign nationals cannot app Visa. Moreover, the foreign registration in India. Note: 'ordinarily resident' wi period of 6 months.	ne a citizen of India on 26 rfter 15th August, 1947; or (v) who is a minor chilo cor (v) who is a minor chilo cardholder. Besides, spr eas Citizen of India Cardh riod of not less than two y registration as OCI cardh great grandparents is or I Government may, by m Overseas Citizen of India i by for OCI in India while o er has to be ordinarily	th January, 1950; or (iii) who or (iv) who is a child or a d of such persons mentione ndia or one of the parents ouse of foreign origin of a c holder and whose marriage years immediately precedin holder. However, no person had been a citizen of Pakis otification in the Official G Cardholder. on Tourist Visa, Missionary V resident of India to be el	belonged to a territory a grandchild or a great d above; or (vi) who is a is a citizen of India - is itizen of India or spouse has been registered and g the presentation of the , who or either of whose tan, Bangladesh or such iazette, specify, shall be visa and Mountaineering igible to apply for OCI	
					Click Here To Proceed	

Registration" Ove	erseas Citizen Of India Cardholder
New OCI Registration	New OCI Registration
	🖲 Before you start 🔷 😪
OCI Registration (In Lieu Of Valid PIO-Card)	 Check your eligibility before you start your registration. If you are already an OCI Card Holder, kindly use OCI Miscellaneous Services. If you are an PIO Card Holder, kindly register through OCI Registration (In Lieu Of Valid PIO-Card).
OCI Registration (In Lieu Of Lost PIO-Card)	 If you are an PIO Card Holder and card is in lost state, kindly register through OCI Registration (In Lieu Of Lost PIO-Card). To reprint your already registered application, kindly use 'Re-Print Submitted Application' service. In case of urgent travel, applicants may apply for appropriate visa.
OCI Miscellaneous Services	
OCI Document Uplcad/ Re-upload	O Prerequisites >
	After Registration
OCI Image Upload/ Re-upload	PI
Status Enquiry	
	Proceed

(Inline ()('I Corrigon	
Instructions For Filling Application Form	
Applicants applying for OCI-Card, please read	
1. Please fill the fields in BLOCK LETTERS.	
2. A person who has not attained the age of 18 years is considered as minor. To case of minor who cannot sign, his/her left thumb impression may be placed in the signature box. Parents mhould not sign on the behalf of the children.	
3. Signature/Thomb impression should be confined to the prescribed box. In case of mimor applicants, parents should HOT sign in the box.	1.1.1.
4. Photograph to be affixed on the application should be a square shape of size not less than 51*5ize (with 80% corecage of face). It should have plain light color keckground (not place read) white without the border with front view of person's head and shoulders showing the full face in middle of the photograph. It should not be stapled and not have any signature.	
5. Photographs that do not conform to three standards will be rejected and may onuse a delay in processing the applications. Please see standards of acceptable photographs as Photo Link.	
6. If there are any objections while processing the applications, the same will be displayed on the Online Status Enquiry. Flexes follow the instructions and send requisits docume. Press Acces to the Indian Mission/ Office where you have applied quoting the File (or Acknowledgement) Number.	pt
7. After successful repistration, copy of Fast A and Fast 5 with an online repistration number will be printed. Application form on Fasts A and 5, complete in all respects, along a all relevant enclosures may be sudmitted to the appropriate office.	
 gallowares to be attached with the application: 	
I. In case of applications for repistration as Overseas Gitises of India Gardholder in lisu of PIO oard, only copies of the following documents to be attached:-	
1. Takid passport of the applicant	
2. Table 200 manut of the amelingue.	
1 have read the instructions	
Re-Ptitt Submitted Applications	





Online OCI Services 2 **OCI Registration Form** Please choose New Zealand and New Zealand Mission Wellington Place of submission * Mission* Wellingto Applicant's Information Sumane леслес Given Name * ABCABC Nave you ever changed your name? If yes, click the box and give details. As per current New Zealand / Foreign ¥ Sex * Select Gender Passport Date Of Dirth * ¥ Country Of Birth * Select Country Place Of Birth * Y Current Nationality * Select Country National Identification Number Visible Mark * - Applicant's Passport Details Passport Number * As per Indian Passport or Birth Date Of Issue * Date Of Expiry * Certificate Place Of Issue * Previous Passport Number - Applicant's Family Details Father's Name * 4 Father's Nationality * Select Country ~ Select Profession Father's Profession Press on Save and Mother's Name * v Select Country Mother's Nationality * Continue Mother's Profession * Select Profession v Relation With the Root Indian * ¥ Select Relation Exit Save & Continue



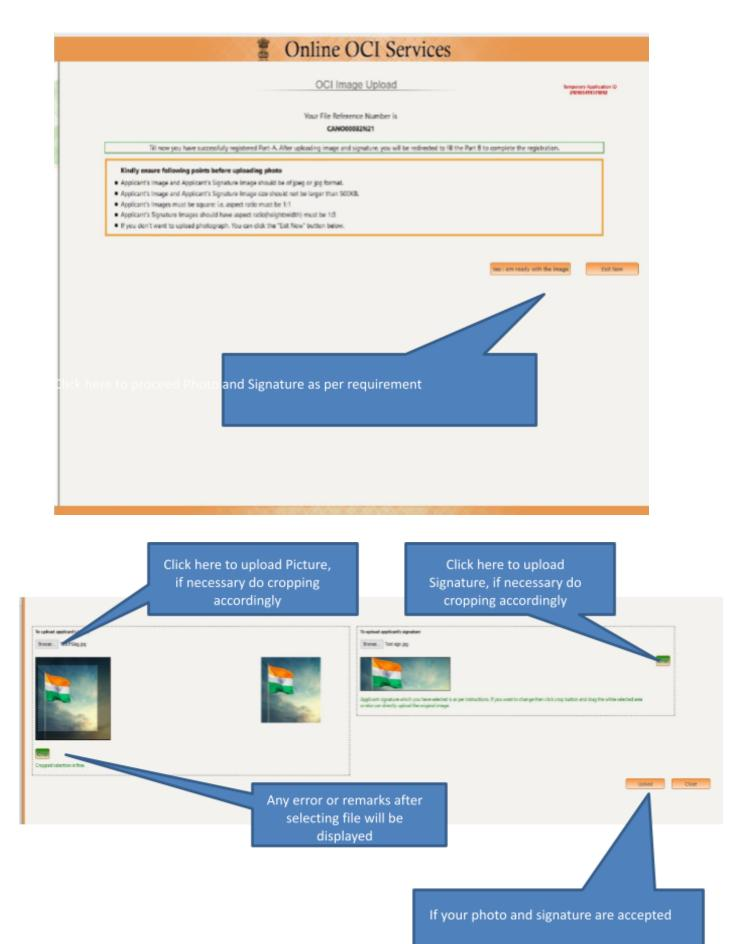
Online OCI Services

Verify Information

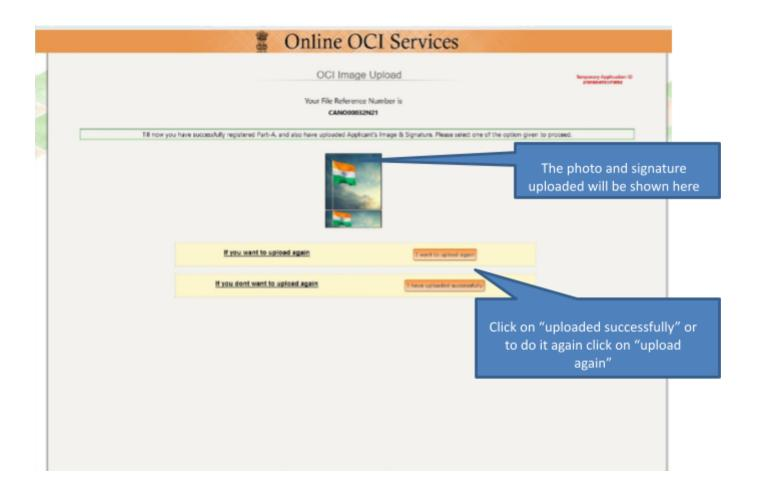
Temporary Application ID 210105491371892

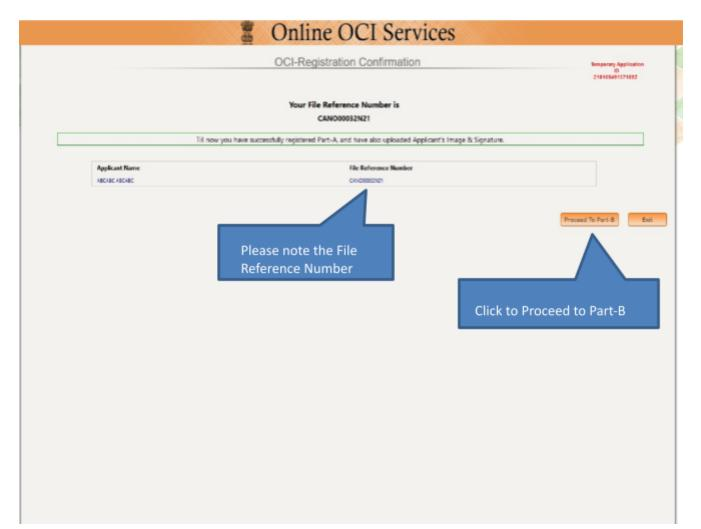
Rease verify information provided by you. Submission of this form will never allow you to change your information for this application. If you need to change the information provided, click on kindthy builton provided below.

Country Selected CANADA	
Mission Selected OTRWA Please carefully verify your Surrowe ABCABC Given Name ABCABC information Previous Name Never Char	
Sex MALE	
Date Of Birth 01/JAN/2020	
Country Of Birth INDIA Birth/State) DELHI	
Place Of Birth DELHI	
Current Nationality CANADA	
National identification Number	
Visible Mark NONE	
Eamily Information Please carefully verify your	
Esther's Mana 487 487	
Father's Nationality INDIA information	
Father's Profession GOVT SER	
Mother's Name ABCABC	
Mother's Nationality INDIA	
Mother's Profession GOVT SERVICE	
Passport Information	
Passport Number AB123456	
Date Of Jasue 10/JAN/2020	
Date Of Expiry 10/JAN/2030	
Place Of Issue OTJAWA	
Previous Pasaport Number Please click on	
Modify if any	-
Residential Address Details information is	
Present Address 105PRUNGFELD RD incorrect. Otherwise	e 🛛
OTTAWA press on Submit	
Mobile No 6137443751	
Telephone No 6133443751 Email hoiconsularsevice.ottawa@gmail.com	
Email hciconsularsevice.ottawa@gmail.com	
Modify	Submit



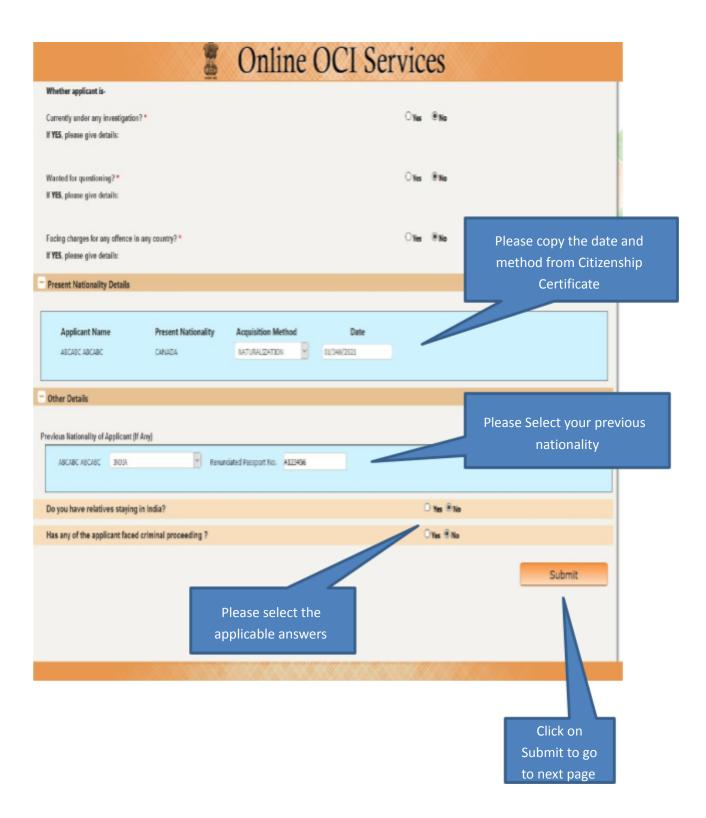
you can press upload to submit





Online OCI Services





		Online	OCIS	Service	S		
		Online O	CI Registrat	ion			
		OAD APPROPRIATE DOCU	MENTS. OFHERWISE YC	UR APPLICATION WIL	THE FOLLOWING APPLICANT. IL NOT BE CONSIDERED.	Start upload documents	
		Applicant.Name	Y	CANOCOUSTINES		here	
To upload supporti	na documente (M	andatory)			Upload Documents		
		anaatory)					
	To Exit				Exit		
				x 10098			
	-	0 1' (
		Online (JCI Se	rvices			
		Online OCI Do	ocument Uplo	bad			
	Welcome	o Document-Upload					
	ant Name	o pocument opiciou.	Section of Granic C	Web	b File-Number		
ABCM Document Upload	BC ABCABC			0	W000032N21		
OURRENT INSSPO	α		Uploaded		Re-Upload		
	kt Document It Document		2		Upload		
UPLONDING OF CURRENT INSSPORT FOR ARC	LOYMENT/ WORK LETTER AN ORIGIN PROOF						
	AN VEW REAGE CERTERICATE			ittach relev	vant document a	nd upload	
PD	CARD ATLONSHIP CERTIFICATE						
	USE OCT CARD						

	💈 Onl	ine OCI Servi	ces		
	Online	e OCI Document Upload			
	Welcome to Document-Upload Section of Online OCI- Registration			Uploaded files will be	
	Applicant Name ABCABC ABCADC		Web File-Number CAN00032N21		
Document Upload	IT PASSPORT	Uploaded			
Select a Document Type to upload	Select Document	upreses V	Re-Upland		
PLOADING OF CURRENT PASSPORT FOR	ABCABC ABCABC HAS SUCCESSFULLY COMPLETED				
To mener	ate filled Registration Form		enerate Registration Form		
After completing the online OCI n		ut of your application form along with the req jurisdiction for further processing.	uired supporting documents	ion/Post/FRID of	
		G	enerate your form and	take	
			printout		

	Welcom	Online OCI Document Upload e to Document-Upload Section of Online OCI- Registr	ration	
	Applicant Name ABCABC ABCABC		Web File-Number CAN00003N21	
Document Upload				
CURREN	T RASSPORT	Opening CANODDD2N21.pe# X	Re-Upload	
Select a Document Type to upload	Select Document	Visu have diesen to open:	Uplead	
After completing the online OCI registration, you will have to Thanks. For Submission		Isom Impel/Declamices.gev in What should Frentise do with this Re? Oggen with Adobe Acouber Render DC (Sefault) (Bigme File De this putometically for Files like this from now en.	red supporting documents to Indian Mission/Post/FRRO o	
For any assistar	nce send em	ail at : helpdesk	-oci@gov.in	